TUPPER LAKE CENTRAL SCHOOL DISTRICT

School Budget

Capture their future.



School Year 2019 - 2020








Pg. 2

TUPPER LAKE CENTRAL SCHOOL DISTRICT

...Where excellence is no accident



Vision

The Tupper Lake Central School District is in partnership with students' community and home to help each one achieve academic and personal excellence.

Mission

It is the mission of this school district and this community to set high expectations for our youth and to provide a well-rounded educational program which will enable our graduates to be productive and successful in their personal and professional lives.

Core Beliefs

- Students' best interests are at the core of everything we do
- A safe, positive, and caring environment fosters learning
- Teamwork helps everyone achieve their best
- The community and home are important partners to the school
- Everyone is a role-model for students
- Students are citizens of our community and leaders of tomorrow
- Character and values are an essential part of education

TUPPER LAKE CENTRAL SCHOOL DISTRICT

...Where excellence is no accident



Tupper Lake, NY 12986 www.tupperlakecsd.net

District Offices 294 Hosley Avenue 518-359-3371 ext. 1000 518-359-7862 (fax) Middle/High School 25 Chaney Avenue 518-359-3322 ext. 2000 518-359-9636 (fax) LP Quinn Elementary School 294 Hosley Avenue 518-359-2981 ext. 1004 518-359-3415 (fax)

May 2019

Dear Members of the Tupper Lake Community,

It is with great pride that I present the proposed Tupper Lake Central School District 2019-20 operating budget. The modest increase in spending preserves all of the existing programs for students, and remains below the tax-cap. It is a win-win for our students as well as our community.

Our decision-making was sensitive to all stakeholders. We know that a strong educational program is the bedrock of a successful community. Investing in our youth has been, and will always be a priority.

This Board of Education is committed to being responsive to community feedback. We have struggled to balance the increasing regulations and requirements of our schools with decreases in funding from New York State. But we believe, as I know you do, that our community's children deserve a quality school and opportunities for success.

The community of Tupper Lake proudly supports its youth and schools. We will always be partners in the academic and personal success of our students. On behalf of this community's school, we ask for your support again this year.

Sincerely,

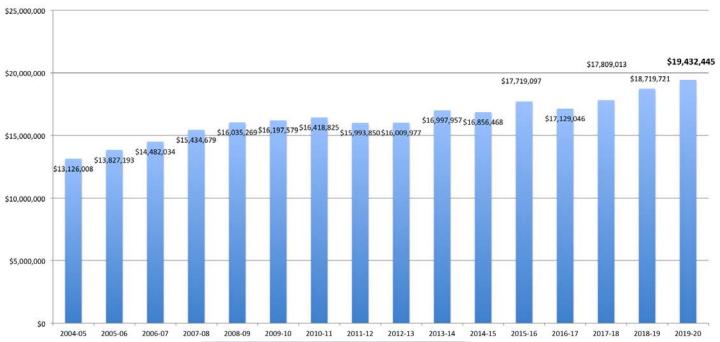
Jane Whitmore, School Board President

Tupper Lake Central School District

Seth McGowan Superintendent District Office Michele Pinard Principal LP Quinn Elementary School Russell Bartlett Principal Middle/High School

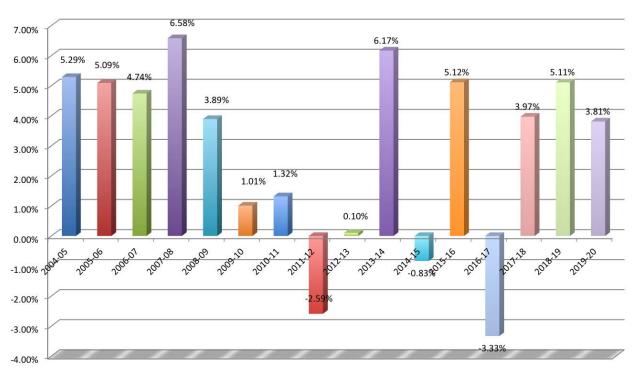
Matthew Southwick Special Programs Director Middle/High School **Daniel Bower** Business Administrator District Office

Total General Fund Expenditure History





Budget Change History



		2018-19	2019-20	
lministrati	ve	\$997,561	\$1,060,130)
Board of Educ	ation	\$13,234	\$13,234	<i>\$0</i>
1010-400	Board of Education Contractual	\$7,800	\$7,800	
1010-490	BOCES - Personnel Recruit. Board of Ed.	\$0	\$0	
1040-160	Salary District Clerk	\$4,434	\$4,434	
1060-400	District Meeting Contractual	\$1,000	\$1,000	
Chief School A	Administration	\$173,952	\$178,317	\$4,365
1240-150	Chief School Officer Salary	\$144,339	\$147,226	
1240-160	Chief School Officer Secretary Salary	\$26,879	\$28,357	
1240-400	Chief School Officer Contractual	\$1,734	\$1,734	
1240-450	Chief School Officer Supplies	\$1,000	\$1,000	
Business Adm	iinistration	\$285,764	\$363,930	\$78,167
1310-150	Business Office Professional Salaries	\$88,218	\$112,500	
1310-160	Account Clerk Salaries	\$69,265	\$101,431	
1310-400	Business Office Contractual	\$5,000	\$5,000	
1310-450	Business Office Supplies	\$2,000	\$2,000	
1310-490	Business Office Contractual	\$81,681	\$103,399	
1320-400	Auditor Contractual	\$20,000	\$20,000	
1330-400	Tax Collector Contractual	\$4,000	\$4,000	
1330-450	Tax Collector Supplies	\$600	\$600	
1380-400	Fiscal Agent Fees	\$15,000	\$15,000	
Fiscal & Legal		\$43,778	\$36,149	-\$7,629
1420-400	Legal Expenses	\$10,000	\$10,000	
1430-490	BOCES Employee Relations	\$28,778	\$21,149	
1480-400	Public Information & Services	\$5,000	\$5,000	
Professional li	nstruction & Supervision	\$480,833	\$468,499	-\$12,33
2020-150	Supervision Salaries	\$264,724	\$270,018	
2020-160	Supervision Secretarial Salaries	\$159,265	\$139,668	
2020-400	Supervision Contractual	\$2,000	\$2,000	
2020-450	Supervision Supplies	\$1,000	\$1,000	
2060-400	Research & Planning Contractual	\$0	\$0	
2060-450	Research & Planning Supplies	\$500	\$500	
2070-150	Inservice Salaries	\$3,000	\$3,000	
2070-400	Inservice Contractual	\$2,000	\$2,000	
2070-490	BOCES Inservice	\$48,344	\$50,313	
ogram		\$9,099,187	\$9,473,057	,
Teaching-Reg	ular School	\$4,823,562	\$5,105,833	\$282,27
2110-120	Salaries K-6	\$2,101,368	\$2,040,385	
2110-130	Salaries 7-12	\$1,658,914	\$1,749,692	
_1.0 100	Odianos / 12	ψ1,000,314	Ψ1,170002	

		2018-19	2019-20	
2110-140	Salaries Substitute Teachers	\$110,000	\$117,499	
2110-160	Salaries-Non Instructional	\$0	\$0	
2110-200	Teaching Equipment	\$4,673	\$4,673	
2110-400	Teaching Contractual	\$33,505	\$33,505	
2110-450	Teaching Supplies	\$112,770	\$112,770	
2110-470	Tuition	\$25,000	\$25,000	
2110-480	Textbooks Hardcover	\$30,000	\$30,000	
2110-490	BOCES Instructional Service	\$747,333	\$992,310	
Teaching - Non-Re	egular & Programs for Students with Disabilities	\$2,691,544	\$2,652,840	-\$38,704
2250-150	HDC Salaries Instuctional	\$1,368,233	\$1,270,645	_
2250-160	HDC Salaries Non Instructional	\$375,772	\$437,250	
2250-200	HDC Equipment	\$4,500	\$4,500	
2250-400	HDC Contractual	\$94,000	\$94,000	
2250-450	HDC Supplies	\$10,000	\$10,000	
2250-472	HDC Tuition All Other	\$75,000	\$75,000	
2250-480	HDC Textbooks	\$3,000	\$3,000	
2250-490	BOCES HDC Instructional Services	\$21,248	\$23,149	
2280-490	BOCES Career and Technical Education	\$739,791	\$735,296	
Special School	s Supplies	\$276	\$276	\$0
2330-450	Special Schools Supplies	\$276	\$276	
	& Media Instruction	\$203,851	\$209,239	\$5,387
2610-150	Library Salaries	\$203,851 \$106,893	\$209,239 \$111,382	\$5,387
2610-150 2610-160	Library Salaries Library Salaries Non Instructional		-	\$5,387
2610-150 2610-160 2610-200	Library Salaries	\$106,893	\$111,382	\$5,387
2610-150 2610-160	Library Salaries Library Salaries Non Instructional	\$106,893 \$0	\$111,382 \$0	\$5,387
2610-150 2610-160 2610-200 2610-400 2610-450	Library Salaries Library Salaries Non Instructional Library Equipment Library Contractual Library Supplies	\$106,893 \$0 \$0	\$111,382 \$0 \$0	\$5,387
2610-150 2610-160 2610-200 2610-400	Library Salaries Library Salaries Non Instructional Library Equipment Library Contractual	\$106,893 \$0 \$0 \$1,500	\$111,382 \$0 \$0 \$1,500	\$5,387
2610-150 2610-160 2610-200 2610-400 2610-450 2610-460 2610-490	Library Salaries Library Salaries Non Instructional Library Equipment Library Contractual Library Supplies Library & A/V Loan BOCES Library Media Services	\$106,893 \$0 \$0 \$1,500 \$5,000	\$111,382 \$0 \$0 \$1,500 \$5,000	\$5,387
2610-150 2610-160 2610-200 2610-400 2610-450 2610-460	Library Salaries Library Salaries Non Instructional Library Equipment Library Contractual Library Supplies Library & A/V Loan	\$106,893 \$0 \$0 \$1,500 \$5,000 \$5,106	\$111,382 \$0 \$0 \$1,500 \$5,000 \$5,106	\$5,387
2610-150 2610-160 2610-200 2610-400 2610-450 2610-460 2610-490	Library Salaries Library Salaries Non Instructional Library Equipment Library Contractual Library Supplies Library & A/V Loan BOCES Library Media Services	\$106,893 \$0 \$0 \$1,500 \$5,000 \$5,106 \$43,047	\$111,382 \$0 \$0 \$1,500 \$5,000 \$5,106 \$43,946	\$5,387
2610-150 2610-160 2610-200 2610-400 2610-450 2610-460 2610-490 2630-220	Library Salaries Library Salaries Non Instructional Library Equipment Library Contractual Library Supplies Library & A/V Loan BOCES Library Media Services State Aided Computer Hardware	\$106,893 \$0 \$0 \$1,500 \$5,000 \$5,106 \$43,047 \$10,000	\$111,382 \$0 \$0 \$1,500 \$5,000 \$5,106 \$43,946 \$10,000	\$5,387
2610-150 2610-160 2610-200 2610-400 2610-450 2610-460 2610-490 2630-220 2630-400	Library Salaries Library Salaries Non Instructional Library Equipment Library Contractual Library Supplies Library & A/V Loan BOCES Library Media Services State Aided Computer Hardware Computer Hardware Repair Reserve	\$106,893 \$0 \$0 \$1,500 \$5,000 \$5,106 \$43,047 \$10,000 \$7,000	\$111,382 \$0 \$0 \$1,500 \$5,000 \$5,106 \$43,946 \$10,000 \$7,000	\$5,387
2610-150 2610-160 2610-200 2610-400 2610-450 2610-460 2610-490 2630-220 2630-400 2630-450 2630-460 School Guidan	Library Salaries Library Salaries Non Instructional Library Equipment Library Contractual Library Supplies Library & A/V Loan BOCES Library Media Services State Aided Computer Hardware Computer Hardware Repair Reserve Computer Assisted Instructional Supplies State Aided Computer Software ce, Health, Social, Non-Academic Services	\$106,893 \$0 \$0 \$1,500 \$5,000 \$5,106 \$43,047 \$10,000 \$7,000 \$10,305 \$15,000 \$686,796	\$111,382 \$0 \$0 \$1,500 \$5,000 \$5,106 \$43,946 \$10,000 \$7,000 \$10,305 \$15,000 \$757,021	\$5,387 \$70,225
2610-150 2610-160 2610-200 2610-400 2610-450 2610-460 2610-490 2630-220 2630-400 2630-450 2630-460 School Guidan 2810-150	Library Salaries Library Salaries Non Instructional Library Equipment Library Contractual Library Supplies Library & A/V Loan BOCES Library Media Services State Aided Computer Hardware Computer Hardware Repair Reserve Computer Assisted Instructional Supplies State Aided Computer Software	\$106,893 \$0 \$0 \$1,500 \$5,000 \$5,106 \$43,047 \$10,000 \$7,000 \$10,305 \$15,000	\$111,382 \$0 \$0 \$1,500 \$5,000 \$5,106 \$43,946 \$10,000 \$7,000 \$10,305 \$15,000	
2610-150 2610-160 2610-200 2610-400 2610-450 2610-460 2610-490 2630-220 2630-400 2630-450 2630-460 School Guidan 2810-150 2810-160	Library Salaries Library Salaries Non Instructional Library Equipment Library Contractual Library Supplies Library & A/V Loan BOCES Library Media Services State Aided Computer Hardware Computer Hardware Repair Reserve Computer Assisted Instructional Supplies State Aided Computer Software ce, Health, Social, Non-Academic Services Guidance Salaries Guidance Secretary	\$106,893 \$0 \$0 \$1,500 \$5,000 \$5,106 \$43,047 \$10,000 \$7,000 \$10,305 \$15,000 \$686,796 \$262,012 \$36,782	\$111,382 \$0 \$0 \$1,500 \$5,000 \$5,106 \$43,946 \$10,000 \$7,000 \$10,305 \$15,000 \$757,021	
2610-150 2610-160 2610-200 2610-400 2610-450 2610-460 2610-490 2630-220 2630-400 2630-450 2630-460 School Guidan 2810-150 2810-160 2810-400	Library Salaries Library Salaries Non Instructional Library Equipment Library Contractual Library Supplies Library & A/V Loan BOCES Library Media Services State Aided Computer Hardware Computer Hardware Repair Reserve Computer Assisted Instructional Supplies State Aided Computer Software ce, Health, Social, Non-Academic Services Guidance Salaries Guidance Secretary Guidance Contractual	\$106,893 \$0 \$0 \$1,500 \$5,000 \$5,106 \$43,047 \$10,000 \$7,000 \$10,305 \$15,000 \$686,796 \$262,012 \$36,782 \$6,000	\$111,382 \$0 \$0 \$1,500 \$5,000 \$5,106 \$43,946 \$10,000 \$7,000 \$10,305 \$15,000 \$757,021 \$325,836	
2610-150 2610-160 2610-200 2610-400 2610-450 2610-460 2610-490 2630-220 2630-450 2630-450 2630-460 School Guidan 2810-150 2810-160 2810-400 2810-450	Library Salaries Library Salaries Non Instructional Library Equipment Library Contractual Library Supplies Library & A/V Loan BOCES Library Media Services State Aided Computer Hardware Computer Hardware Repair Reserve Computer Assisted Instructional Supplies State Aided Computer Software ce, Health, Social, Non-Academic Services Guidance Salaries Guidance Secretary	\$106,893 \$0 \$0 \$1,500 \$5,000 \$5,106 \$43,047 \$10,000 \$7,000 \$10,305 \$15,000 \$686,796 \$262,012 \$36,782	\$111,382 \$0 \$0 \$1,500 \$5,000 \$5,106 \$43,946 \$10,000 \$7,000 \$10,305 \$15,000 \$757,021 \$325,836 \$38,805	
2610-150 2610-160 2610-200 2610-400 2610-450 2610-460 2610-490 2630-220 2630-400 2630-450 2630-460 School Guidan 2810-150 2810-160 2810-400	Library Salaries Library Salaries Non Instructional Library Equipment Library Contractual Library Supplies Library & A/V Loan BOCES Library Media Services State Aided Computer Hardware Computer Hardware Repair Reserve Computer Assisted Instructional Supplies State Aided Computer Software ce, Health, Social, Non-Academic Services Guidance Salaries Guidance Secretary Guidance Contractual	\$106,893 \$0 \$0 \$1,500 \$5,000 \$5,106 \$43,047 \$10,000 \$7,000 \$10,305 \$15,000 \$686,796 \$262,012 \$36,782 \$6,000	\$111,382 \$0 \$0 \$1,500 \$5,000 \$5,106 \$43,946 \$10,000 \$7,000 \$10,305 \$15,000 \$757,021 \$325,836 \$38,805 \$6,000	
2610-150 2610-160 2610-200 2610-400 2610-450 2610-460 2610-490 2630-220 2630-450 2630-450 2630-460 School Guidan 2810-150 2810-160 2810-400 2810-450	Library Salaries Library Salaries Non Instructional Library Equipment Library Contractual Library Supplies Library & A/V Loan BOCES Library Media Services State Aided Computer Hardware Computer Hardware Repair Reserve Computer Assisted Instructional Supplies State Aided Computer Software ce, Health, Social, Non-Academic Services Guidance Salaries Guidance Contractual Guidance Supplies	\$106,893 \$0 \$0 \$1,500 \$5,000 \$5,106 \$43,047 \$10,000 \$7,000 \$10,305 \$15,000 \$686,796 \$262,012 \$36,782 \$6,000 \$5,000	\$111,382 \$0 \$0 \$1,500 \$5,000 \$5,106 \$43,946 \$10,000 \$7,000 \$10,305 \$15,000 \$757,021 \$325,836 \$38,805 \$6,000 \$5,000	
2610-150 2610-160 2610-200 2610-400 2610-450 2610-460 2610-490 2630-220 2630-400 2630-450 2630-460 School Guidan 2810-150 2810-160 2810-400 2810-450 2815-160	Library Salaries Library Salaries Non Instructional Library Equipment Library Contractual Library Supplies Library & A/V Loan BOCES Library Media Services State Aided Computer Hardware Computer Hardware Repair Reserve Computer Assisted Instructional Supplies State Aided Computer Software ce, Health, Social, Non-Academic Services Guidance Salaries Guidance Contractual Guidance Supplies Health Services Salaries	\$106,893 \$0 \$0 \$1,500 \$5,000 \$5,106 \$43,047 \$10,000 \$7,000 \$10,305 \$15,000 \$686,796 \$262,012 \$36,782 \$6,000 \$5,000 \$76,164	\$111,382 \$0 \$0 \$1,500 \$5,000 \$5,106 \$43,946 \$10,000 \$7,000 \$10,305 \$15,000 \$757,021 \$325,836 \$38,805 \$6,000 \$5,000 \$79,862	
2610-150 2610-160 2610-200 2610-400 2610-450 2610-460 2610-490 2630-220 2630-400 2630-450 2630-460 School Guidan 2810-150 2810-160 2810-450 2815-160 2815-200	Library Salaries Library Salaries Non Instructional Library Equipment Library Contractual Library Supplies Library & A/V Loan BOCES Library Media Services State Aided Computer Hardware Computer Hardware Repair Reserve Computer Assisted Instructional Supplies State Aided Computer Software ce, Health, Social, Non-Academic Services Guidance Salaries Guidance Contractual Guidance Supplies Health Services Salaries Health Services Equipment	\$106,893 \$0 \$0 \$1,500 \$5,000 \$5,106 \$43,047 \$10,000 \$7,000 \$10,305 \$15,000 \$686,796 \$262,012 \$36,782 \$6,000 \$5,000 \$76,164 \$500	\$111,382 \$0 \$0 \$1,500 \$5,000 \$5,106 \$43,946 \$10,000 \$7,000 \$10,305 \$15,000 \$757,021 \$325,836 \$38,805 \$6,000 \$5,000 \$79,862 \$500	

			2018-19	2019-20	
	2850-150	Advisor Salaries	\$49,877	\$49,877	
	2850-450	Cocurricular Supplies	\$0	\$0	
	2855-150	Athletic Salaries	\$111,281	\$111,281	
	2855-160	Civic Center Management & Supervision	\$33,959	\$34,638	
	2855-200	Athletic Equipment	\$3,000	\$3,000	
	2855-400	Athletic Contractual	\$50,571	\$50,571	
	2855-450	Athletic Supplies	\$10,650	\$10,650	
	School Transpo	ortation	\$615,487	\$662,461	\$46,974
	5510-160	Transportation Salaries	\$449,492	\$468,701	
	5510-200	Transportation Equipment	\$3,000	\$3,000	
	5510-400	Transportation Contractual	\$32,808	\$62,808	
	5510-450	Transportation Supplies	\$104,218	\$104,218	
	5510-490	BOCES Transportation Services	\$5,430	\$3,195	
	5530-200	Transportation Equipment	\$228	\$228	
	5530-400	Transportation Building	\$18,107	\$18,107	
	5530-450	Transportation Supplies	\$2,205	\$2,205	
	Employee Bene		\$27,671	\$35,388	\$7,717
	9020-490	BOCES GASB -45 Coordination	\$1,975	\$7,975	
	9060-490	BOCES - Employee Benefit Coordination	\$25,696	\$27,413	
	Interfund Trans	fer	\$50,000	\$50,000	\$0
	9901-930	Interfund Transfer	\$50,000	\$50,000	
) a		Interfund Transfer	· · · · · · · · · · · · · · · · · · ·	\$50,000 \$2,758,91 9	
) a	9901-930 Apital Operations & M		\$50,000		\$2,701
) a	9901-930 apital Operations & M 1620-160		\$50,000 \$2,663,076	\$2,758,919	
)	9901-930 apital Operations & M 1620-160 1620-200	laintenance	\$50,000 \$2,663,076 \$1,047,762 \$140,763 \$7,000	\$2,758,919 \$1,050,463	
<u> </u>	9901-930 Apital Operations & M 1620-160 1620-200 1620-400	laintenance Custodian Salaries Operation Equipment Operations	\$50,000 \$2,663,076 \$1,047,762 \$140,763	\$2,758,919 \$1,050,463 \$170,367	
<u> </u>	9901-930 Apital Operations & M 1620-160 1620-200 1620-400 1620-450	laintenance Custodian Salaries Operation Equipment Operations Operation Supplies	\$50,000 \$2,663,076 \$1,047,762 \$140,763 \$7,000	\$2,758,919 \$1,050,463 \$170,367 \$7,000	
<u> </u>	9901-930 Apital Operations & M 1620-160 1620-200 1620-400 1620-450 1621-160	laintenance Custodian Salaries Operation Equipment Operations	\$50,000 \$2,663,076 \$1,047,762 \$140,763 \$7,000 \$403,201 \$1,000 \$252,840	\$2,758,919 \$1,050,463 \$170,367 \$7,000 \$403,201 \$1,000 \$260,807	
28	9901-930 Apital Operations & M 1620-160 1620-200 1620-400 1620-450 1621-160 1621-200	Custodian Salaries Operation Equipment Operations Operation Supplies Maintenance Salaries Maintenance Equipment	\$50,000 \$2,663,076 \$1,047,762 \$140,763 \$7,000 \$403,201 \$1,000 \$252,840 \$8,000	\$2,758,919 \$1,050,463 \$170,367 \$7,000 \$403,201 \$1,000 \$260,807 \$8,000	
<u>Ca</u>	9901-930 Apital Operations & M 1620-160 1620-200 1620-400 1620-450 1621-160 1621-200 1621-400	Custodian Salaries Operation Equipment Operations Operation Supplies Maintenance Salaries Maintenance Equipment Maintenance Contractual	\$50,000 \$2,663,076 \$1,047,762 \$140,763 \$7,000 \$403,201 \$1,000 \$252,840 \$8,000 \$86,000	\$2,758,919 \$1,050,463 \$170,367 \$7,000 \$403,201 \$1,000 \$260,807 \$8,000 \$86,000	
26	9901-930 Apital Operations & M 1620-160 1620-200 1620-400 1620-450 1621-160 1621-200 1621-400 1621-450	Custodian Salaries Operation Equipment Operations Operation Supplies Maintenance Salaries Maintenance Equipment Maintenance Contractual Maintenance Supplies	\$50,000 \$2,663,076 \$1,047,762 \$140,763 \$7,000 \$403,201 \$1,000 \$252,840 \$8,000 \$86,000 \$90,500	\$2,758,919 \$1,050,463 \$170,367 \$7,000 \$403,201 \$1,000 \$260,807 \$8,000 \$86,000 \$90,500	
<u> </u>	9901-930 Apital Operations & M 1620-160 1620-200 1620-400 1620-450 1621-160 1621-200 1621-400	Custodian Salaries Operation Equipment Operations Operation Supplies Maintenance Salaries Maintenance Equipment Maintenance Contractual	\$50,000 \$2,663,076 \$1,047,762 \$140,763 \$7,000 \$403,201 \$1,000 \$252,840 \$8,000 \$86,000	\$2,758,919 \$1,050,463 \$170,367 \$7,000 \$403,201 \$1,000 \$260,807 \$8,000 \$86,000	
<u>Da</u>	9901-930 Apital Operations & M 1620-160 1620-200 1620-400 1620-450 1621-160 1621-200 1621-400 1621-490 Specialty Items	Custodian Salaries Operation Equipment Operations Operation Supplies Maintenance Salaries Maintenance Equipment Maintenance Contractual Maintenance Supplies BOCES Technology Services	\$50,000 \$2,663,076 \$1,047,762 \$140,763 \$7,000 \$403,201 \$1,000 \$252,840 \$8,000 \$86,000 \$90,500 \$58,458 \$322,234	\$2,758,919 \$1,050,463 \$170,367 \$7,000 \$403,201 \$1,000 \$260,807 \$8,000 \$86,000 \$90,500	
<u> </u>	9901-930 Apital Operations & M 1620-160 1620-200 1620-400 1620-450 1621-160 1621-200 1621-400 1621-450 1621-490 Specialty Items 1910-400	Custodian Salaries Operation Equipment Operations Operation Supplies Maintenance Salaries Maintenance Equipment Maintenance Contractual Maintenance Supplies BOCES Technology Services Unallocated Insurance	\$50,000 \$2,663,076 \$1,047,762 \$140,763 \$7,000 \$403,201 \$1,000 \$252,840 \$8,000 \$86,000 \$90,500 \$58,458 \$322,234 \$61,180	\$2,758,919 \$1,050,463 \$170,367 \$7,000 \$403,201 \$1,000 \$260,807 \$8,000 \$86,000 \$90,500 \$23,588 \$295,000 \$61,180	\$2,701
2	9901-930 Apital Operations & M 1620-160 1620-200 1620-400 1620-450 1621-160 1621-200 1621-450 1621-450 1621-490 Specialty Items 1910-400 1920-400	Custodian Salaries Operation Equipment Operations Operation Supplies Maintenance Salaries Maintenance Equipment Maintenance Contractual Maintenance Supplies BOCES Technology Services Unallocated Insurance School Association Dues	\$50,000 \$2,663,076 \$1,047,762 \$140,763 \$7,000 \$403,201 \$1,000 \$252,840 \$8,000 \$86,000 \$90,500 \$58,458 \$322,234 \$61,180 \$0	\$2,758,919 \$1,050,463 \$170,367 \$7,000 \$403,201 \$1,000 \$260,807 \$8,000 \$86,000 \$90,500 \$23,588 \$295,000 \$61,180 \$0	\$2,701
<u>Ca</u>	9901-930 Apital Operations & M 1620-160 1620-200 1620-400 1621-160 1621-400 1621-450 1621-450 1621-490 Specialty Items 1910-400 1920-400 1964-400	Custodian Salaries Operation Equipment Operations Operation Supplies Maintenance Salaries Maintenance Equipment Maintenance Contractual Maintenance Supplies BOCES Technology Services Supplies BOCES Technology Services Supplies BOCES Technology Services Boces Supplies BOCES Technology Services	\$50,000 \$2,663,076 \$1,047,762 \$140,763 \$7,000 \$403,201 \$1,000 \$252,840 \$8,000 \$86,000 \$90,500 \$58,458 \$322,234 \$61,180 \$0 \$10,000	\$2,758,919 \$1,050,463 \$170,367 \$7,000 \$403,201 \$1,000 \$260,807 \$8,000 \$86,000 \$90,500 \$23,588 \$295,000 \$61,180 \$0 \$10,000	\$2,701
<u> </u>	9901-930 Apital Operations & M 1620-160 1620-200 1620-400 1620-450 1621-160 1621-200 1621-450 1621-450 1621-490 Specialty Items 1910-400 1920-400	Custodian Salaries Operation Equipment Operations Operation Supplies Maintenance Salaries Maintenance Equipment Maintenance Contractual Maintenance Supplies BOCES Technology Services Unallocated Insurance School Association Dues	\$50,000 \$2,663,076 \$1,047,762 \$140,763 \$7,000 \$403,201 \$1,000 \$252,840 \$8,000 \$86,000 \$90,500 \$58,458 \$322,234 \$61,180 \$0	\$2,758,919 \$1,050,463 \$170,367 \$7,000 \$403,201 \$1,000 \$260,807 \$8,000 \$86,000 \$90,500 \$23,588 \$295,000 \$61,180 \$0	\$2,701
26	9901-930 Apital Operations & M 1620-160 1620-200 1620-400 1620-450 1621-160 1621-200 1621-450 1621-450 1621-490 Specialty Items 1910-400 1920-400 1964-400 1981-490 Debt Service	Custodian Salaries Operation Equipment Operations Operation Supplies Maintenance Salaries Maintenance Equipment Maintenance Contractual Maintenance Supplies BOCES Technology Services Supplies BOCES Technology Services Supplies BOCES Technology Services Boces Supplies BOCES Technology Services	\$50,000 \$2,663,076 \$1,047,762 \$140,763 \$7,000 \$403,201 \$1,000 \$252,840 \$8,000 \$86,000 \$90,500 \$58,458 \$322,234 \$61,180 \$0 \$10,000	\$2,758,919 \$1,050,463 \$170,367 \$7,000 \$403,201 \$1,000 \$260,807 \$8,000 \$86,000 \$90,500 \$23,588 \$295,000 \$61,180 \$0 \$10,000	\$2,701
26	9901-930 Apital Operations & M 1620-160 1620-200 1620-400 1620-450 1621-160 1621-200 1621-400 1621-490 Specialty Items 1910-400 1920-400 1964-400 1981-490 Debt Service 9711-600	Custodian Salaries Operation Equipment Operations Operation Supplies Maintenance Salaries Maintenance Equipment Maintenance Contractual Maintenance Supplies BOCES Technology Services Supplies BOCES Technology Services Supplies BOCES Technology Services Supplies BOCES Technology Services Contractual Administration Boces Capital & Central Administration	\$50,000 \$2,663,076 \$1,047,762 \$140,763 \$7,000 \$403,201 \$1,000 \$252,840 \$8,000 \$90,500 \$58,458 \$322,234 \$61,180 \$0 \$10,000 \$251,054 \$1,193,080 \$817,736	\$2,758,919 \$1,050,463 \$170,367 \$7,000 \$403,201 \$1,000 \$260,807 \$8,000 \$86,000 \$90,500 \$23,588 \$295,000 \$61,180 \$0 \$10,000 \$223,820 \$1,313,456 \$971,609	\$2,701 -\$27,234
<u> </u>	9901-930 Apital Operations & M 1620-160 1620-200 1620-400 1620-450 1621-160 1621-200 1621-450 1621-450 1621-490 Specialty Items 1910-400 1920-400 1964-400 1981-490 Debt Service	Custodian Salaries Operation Equipment Operations Operation Supplies Maintenance Salaries Maintenance Equipment Maintenance Contractual Maintenance Supplies BOCES Technology Services Unallocated Insurance School Association Dues Refund Real Property BOCES Capital & Central Administration	\$50,000 \$2,663,076 \$1,047,762 \$140,763 \$7,000 \$403,201 \$1,000 \$252,840 \$8,000 \$86,000 \$90,500 \$58,458 \$322,234 \$61,180 \$0 \$10,000 \$251,054 \$1,193,080	\$2,758,919 \$1,050,463 \$170,367 \$7,000 \$403,201 \$1,000 \$260,807 \$8,000 \$90,500 \$23,588 \$295,000 \$61,180 \$0 \$10,000 \$223,820 \$1,313,456	\$2,701 -\$27,23

		2018-19	2019-20
9732-600	BANS Bus Principal		<u> </u>
9732-700	BANS Bus Interest	\$0	\$0
9770-700	RANS Interest	\$5,000	\$5,000
Interfund Tran	sfer	\$100,000	\$100,000 <i>\$0</i>
9901-930	Interfund Transfer	\$100,000	\$100,000

Employee B	Benefits
-------------------	----------

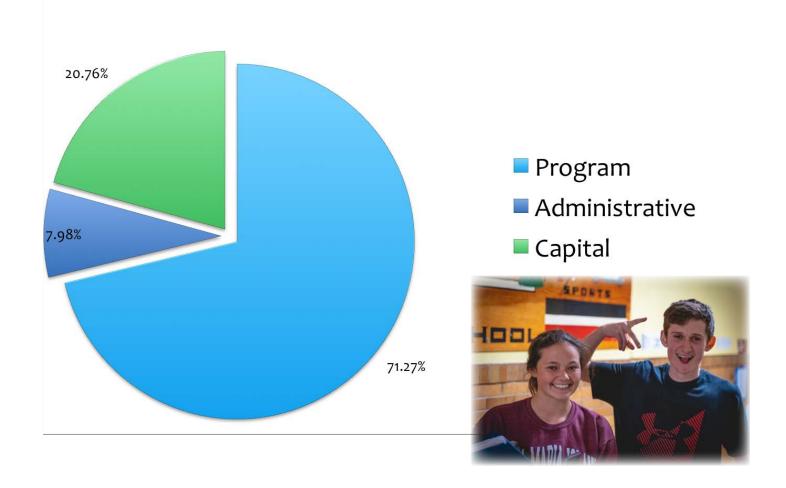
Employee Benefits		\$5,959,897	\$6,140,339	\$180,442
9010-800	NYS Employee Retirement	\$304,724	\$304,017	
9020-800	NYS Teacher Retirement	\$766,164	\$696,772	
9030-800	Social Security	\$618,253	\$635,138	
9040-800	Worker Compensation	\$80,817	\$83,025	
9055-800	Unemployment Insurance	\$10,991	\$10,971	
9060-490	BOCES - Employee Benefit Coordination	\$0	\$0	
9060-800	Health Insurance	\$4,178,949	\$4,410,417	

\$18,719,721 \$19,432,445 *\$712,723*

\$6,140,339

\$5,959,897

Three-Part Percentages



You Have Selected the 'Official' Data Area.

District Name: TUPPER LAKE CSD

Contact Person: DANIEL BOWER

Print Legacy | Print Form | Print Blank | Print Text Only

District Code: 160101

Telephone: (518) 359-3371

Tel Extension: 1006

Property Tax Report Card

****Please use Chrome or Firefox browsers when entering the Business Portal to complete the PTRC. Internet Explorer is NOT recommended.*****

Note: Some data elements of the Property Tax Report Card have been revised or renamed to more closely follow the Property Tax Cap calculations districts complete on the Office of the State Comptroller website. Please see the Help text above for definitions. Additional guidance on the Property Tax Levy Limit is available on the Office of Educational Management Services website: http://www.p12.nysed.gov/mgtserv/propertytax/taxcap/.

Please also submit an electronic version (PDF or Word) of your school district's 2019-20 Budget Notice to: emscmgts@nysed.gov. This will enable us to help correct any formula or data entry discrepancy quickly.

Notice: The Enacted Budget allows school districts to establish a reserve fund for NYS Teachers' Retirement System Contributions, effective immediately. This reserve, if applicable, should be reported in the Schedule of Reserves under 'Other Reserve' and with a description that says: "To fund employer retirement contributions to the New York State Teachers' Retirement System (TRS.)"

Form Due - April 29, 2019

Form Preparer Name:

DANIEL BOWER

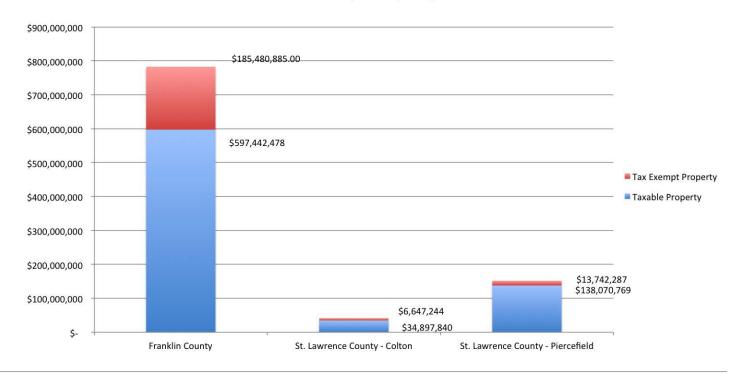
Preparer's Telephone Number:

518-359-3371

Shaded Fields Will Calculate	Budgeted 2018-19 (A)	Proposed Budget 2019-20 (B)	Percent Change (C)
Total Budgeted Amount, not including Separate Propositions	18,719,721	19,432,445	3.81 %
A. Proposed Tax Levy to Support the Total Budgeted Amount ¹	8,440,458	8,617,707	
B. Tax Levy to Support Library Debt, if Applicable			
C. Tax Levy for Non-Excludable Propositions, if Applicable ² D. Total Tax Cap Reserve Amount Used to Reduce Current Year Levy, if Applicable			
E. Total Proposed School Year Tax Levy (A+B+C-D)	8,440,458	8,617,707	2.10 %
F. Permissible Exclusions to the School Tax Levy Limit	520,118	509,390	
G. School Tax Levy Limit, Excluding Levy for Permissable Exclusions ³	7,920,346	8,108,318	
H. Total Proposed Tax Levy for School Purposes, <u>Excluding</u> Permissible Exclusions and Levy for Library Debt, Plus Prior Year Tax Cap Reserve (E-B-F+D)	7,920,340	8,108,317	
I. Difference: (G-H);(negative value requires 60.0% voter approval) ²	6	1	
Public School Enrollment	726	723	-0.41 %
Consumer Price Index			2.44 %

¹ Include any prior year reserve for excess tax levy, including interest.

Tax Exempt Property



School Administrator Salary Disclosure Form

In response to legislative efforts to encourage greater cost sharing in service provision and local government administration, we now provide a section for districts that share administrative staff to highlight these efforts for the upcoming school year. Each sharing district should identify in the form the other district(s) with which they will be sharing administrative staff for school year 2019-2020.

If you will be sharing a <u>Superintendent</u>, list the other district (or districts) in the text box. If you will be sharing other administrative staff required to be reported, please send an email to <u>EMSCMGTS@nysed.gov</u> indicating the title of the staff persons(s) as well as the other district(s) involved in the cost-sharing.

The salaries, benefits and other compensation reported in the form should reflect <u>only</u> the financial support or commitment that <u>your</u> district will be making. They should **not** reflect the <u>total</u> amounts budgeted to be paid by all participating districts over the school year.

Report Estimated Salaries in the Budget for the 2019-2020 School Year

Sections 1608 and 1716 of the Education Law (Please read the instructions and definitions before completing this form.)

	Title	Salary	Employee Benefits	Other Remuneration
1.	Superintendent of Schools	147,226	34,803	
	Please list the district or districts with which you will be sharing a superintendent (if applicable):			
		ociate, Assistant and Deputy Superintendents for Instruction, Deputy Superintendent, Assistant Su	perintendent for Busin	ess, etc.)
2.	ASSISTANT SUPERINTENDENT FOR FINANCE A	112,500	42,543	

The New York State School Report Card Fiscal Accountability Supplement

tor TUPPER LAKE CSD

New York State Education Law and the Commissioner's Regulations have required the attachment of the NYS School Report Card to the public school district budget proposal. The regulations required that certain expenditure ratios for general education and special education students be reported and compared with ratios for similar districts and all public schools. The required ratios for this district are reported below.

2016-2017 Sc	chool Year	General Education	Special Education			
This	Instructional Expenditures	\$9,030,790	\$3,472,302			
School	Pupils	762	108			
District	Expenditures Per Pupil	\$11,851	\$32,151			
Similar	Instructional Expenditures	\$8,563,600,218	\$3,606,900,434			
District	Pupils	741,547	112,197			
Group	Expenditures Per Pupil	\$11,548	\$32,148			
Total of All	Instructional Expenditures	\$33,589,192,945	\$15,340,293,380			
School Districts in	Pupils	2,646,512	467,779			
NY State	Expenditures Per Pupil	\$12,692	\$32,794			
Similar District Group Description: Average Need/Resource Capacity						

Instructional Expenditures for General Education are K-12 expenditures for classroom instruction (excluding Special Education) plus a proration of building level administrative and instructional support expenditures. These expenditures include amounts for instruction of students with disabilities in a general-education setting. District expenditures, such as transportation, debt service and district-wide administration are not included.

The pupil count for General Education is K-12 average daily membership plus K-12 pupils for whom the district pays tuition to another school district. This number represents all pupils, including those classified as having disabilities and those not classified, excluding only students with disabilities placed out of district. Pupils resident in the district but attending a charter school are included. For districts in which a county jail is located, this number includes incarcerated youth to whom the district must provide an education program.

Instructional Expenditures for Special Education are K-12 expenditures for students with disabilities (including summer special education expenditures) plus a proration of building-level administrative and instructional support expenditures. District expenditures, such as transportation, debt service and district-wide administration are not included.

The pupil count for Special Education is a count of K-12 students with disabilities for the 2016-17 school year plus students for whom the district receives tuition from another district plus students for whom the district pays tuition to another district. Students attending the State schools at Rome and Batavia, private placements and out-of-state placements are included.

Instructional Expenditures Per Pupil is the simple arithmetic ratio of Instructional Expenditures to Pupils. The total cost of instruction for students with disabilities may include both general- and special-education expenditures. Special-education services provided in the general-education classroom may benefit students not classified as having disabilities.

2016-2017 School Year	This School	Similar District	Total of All School
	District	Group	Districts in NY State
Total Expenditures Per Pupil	\$21,693	\$22,738	\$24,712

Total Expenditures Per Pupil is the simple arithmetic ratio of Total Expenditures to Pupils. Total Expenditures include district expenditures for classroom instruction, as well as expenditures for transportation, debt service, community service and district-wide administration that are not included in the Instructional Expenditure values for General Education and Special Education. As such, the sum of General Education and Special Education Instructional Expenditures does not equal the Total Expenditures.

The numbers used to compute the statistics on this page were collected on the State Aid Form A, the State Aid Form F, the School District Annual Financial Report (ST-3), and from the Student Information Repository System (SIRS).

The New York State School Report Card Information about Students with Disabilities for

TUPPER LAKE CSD

New York State Education Law and the Commissioner's Regulations has required the attachment of the NYS School Report Card to the public school district budget proposal. The regulations required reporting students with disabilities by the percent of time they are in general education classrooms and the classification rate of students with disabilities. These data are to be compared with percentages for similar districts and all public schools. The required percentages for this district are reported below.

Student Counts as of October 4, 2017	This Scho	ool District	Similar District Group	Total of All School Districts in NY State
Student Placement Percent of Time Inside Regular Classroom	Count of Students with Disabilities	Percentage of Students with Disabilities	Percentage of Students with Disabilities	Percentage of Students with Disabilities
80% or more	75	73.53%	57.27%	58.68%
40% to 79%	21	20.59%	18.92%	11.47%
Less than 40%	6	5.88%	16.60%	19.09%
Separate Settings	0	0.00%	4.57%	5.34%
Other Settings	0	0.00%	2.64%	5.42%

The source data for the statistics in this table were reported through the Student Information Repository System (SIRS) and verified in Verification Report 5. The counts are numbers of students reported in the least restrictive environment categories for school-age programs (ages 6-21) on October 4, 2017. The percentages represent the amount of time students with disabilities are in general-education classrooms, regardless of the amount and cost of special education services they receive. Rounding of percentage values may cause them to sum to a number slightly different from 100%.

School-age Students with Disabilities Classification Rate

2017-18 School Year	This School	Similar District	Total of All School
	District	Group	Districts in NY State
Special Ed Classification Rate	13.85%	13.55%	15.26%

This rate is a ratio of the count of school-age students with disabilities (ages 4-21) to the total enrollment of all school-age students in the school district, including students who are parentally placed in nonpublic schools located in the school district. The numerator includes all school-age students for whom a district has Committee on Special Education (CSE) responsibility to ensure the provision of special education services. The denominator includes all school-age students who reside in the district. In the case of parentally placed students in nonpublic schools, it includes the number of students who attend the nonpublic schools located in the school district. Source data are drawn from the SIRS and from the Basic Education Data System (BEDS).

Similar District Group Description: Average Need/Resource Capacity













Pg. 14

Proposition 1

Purposeful

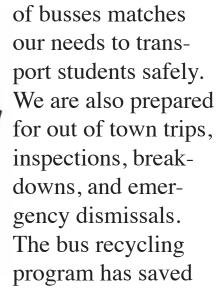
To authorize the District to undertake the acquisition of school

busses and other school vehicles at a maximum aggregate cost of \$350,000. The chart below outlines the actual borrowing, and the total local savings. The District maximizes on the resale of the busses as well as state aid in

order to save taxpayers from the direct costs associated with student transportation.

Practical

Our bus fleet has an outstanding record for safety. The current number



taxpayers many thousands of dollars over the past several years.

Proposition 1 will save tax-payers about \$75,000.

Fiscal Year Ending June 30	Principal	Interest	Total Debt Service	Estimated Transportation <u>Aid</u>	Estimated Net Local Share
2020	\$ -	\$ 10,917	\$ 10,917		\$ 10,917
2021	70,000	14,000	\$ 84,000	\$ 26,309	\$ 57,691
2022	70,000	10,800	\$ 80,800	\$ 25,307	\$ 55,493
2023	110,000	7,100	\$ 117,100	\$ 36,676	\$ 80,424
2024	100,000	2,500	\$ 102,500	\$ 32,103	\$ 70,397
2025		<u> </u>	\$ -	\$ -	\$ -
	\$ 350,000	\$ 45,317	\$ 395,317	\$ 120,394	\$ 274,923

Budget & Board Vote

Tuesday, May 21, 2019 Middle/High School - **Library** 12:00 PM - 8:00 PM

In the Booth...

- √ Budget
- $\sqrt{}$ Bus Proposition
- $\sqrt{}$ Board Candidates

Board of Education Candidates

√ Dave Dewyea

Qualifications of Voters

A person is eligible to vote if the person is:

- ✓ A citizen of the United States;
- ✓ Eighteen years of age or older;
- ✓ A resident within the district for a period of thirty (30) days preceding the vote.